

# **USER GUIDE – LED LIGHTED MIRROR**



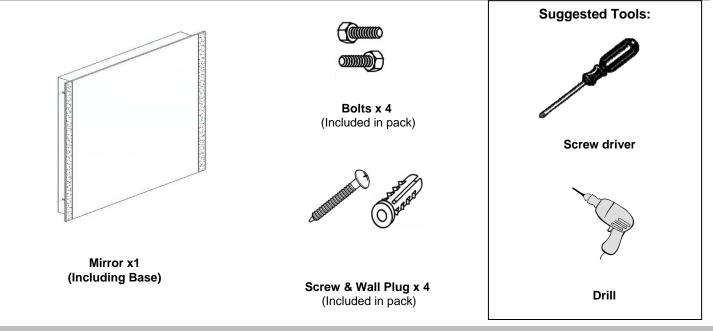


F IN DOUBT ABOUT FITTING THIS PRODUCT, PLEASE CONSULT A QUALIFIED ELECTRICIAN

### **IMPORTANT**

### PLEASE READ THE INSTRUCTIONS BEFORE SET UP AND INSTALLATION

### COMPONENT PARTS AND FITTINGS



## **Safety Warning**

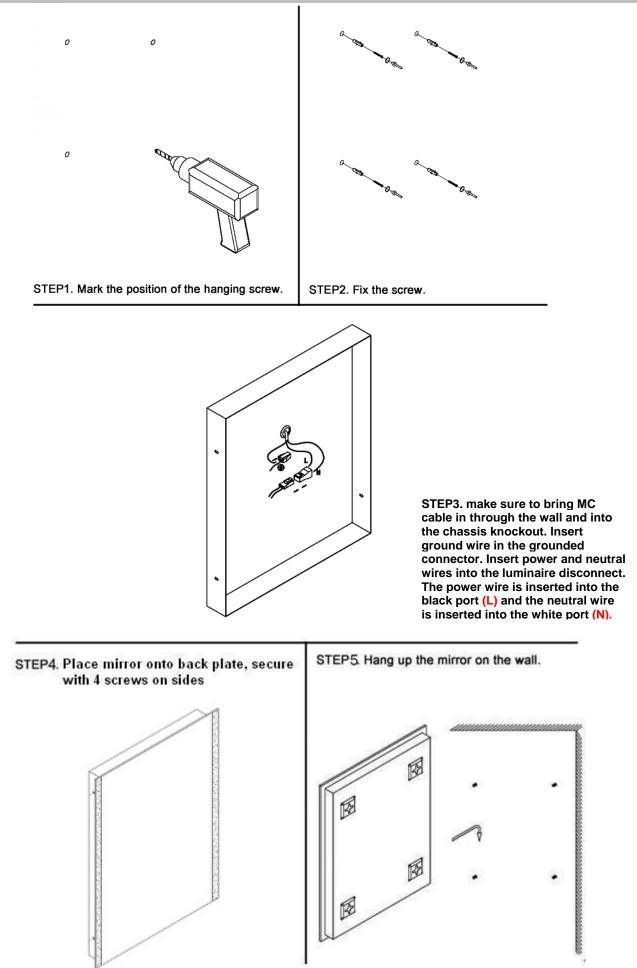
### Safety:

- We suggest you spend a short time reading the instruction leaflet.
- Carefully check that you have all the parts before beginning assembly.
- Keep small parts and fittings out of children's reach and keep children well away from construction area, as the unassembled product contains small parts, which could present a choking hazard.
- We suggest you retain these instructions for future reference.
- This appliance can be used by adults ONLY.
- If the supply cord is damaged, it must be replaced by the manufacturer, its service agent or similarly qualified persons in order to avoid a hazard.

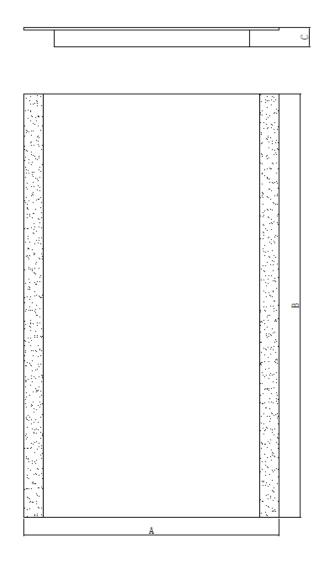
#### Caution:

- In order to avoid overheating, do not cover the mirror.
- Switch off the mains supply and remove the appropriate fuse or switch off the appropriate circuit breaker before commencing installation
- Make sure that there is no danger that the cord or extension cord is inadvertently be pulled or cause anyone to trip when in use.

## **Assembly/User Instruction**



# Installation Dimensions:



MODEL	A(inch)	B(inch)	C(inch)
MRE-6201/ MRE-6211	20	30	1.58
MRE-6202/ MRE-6212	20	40	1.58
MRE-6203/ MRE-6213	24	30	1.58
MRE-6204/ MRE-6214	24	40	1.58
MRE-6205/ MRE-6215	32	40	1.58

Elegant Furniture And Lighting Inc. 500-550 E. Erie Avenue, Philadelphia, PA 19134 Toll-Free: 1-888-388-3390 Tel: (215)423-8880 www.elegantlighting.com

